LUCA SCACCHETTI FRANCESCO MORENA MARCO PIVA SERGEY TCHOBAN & SERGEY KUZNETSOV BORIS LEVYANT & IRINA PRISEDSKAYA TOTAN KUZEMBAEV & DMITRY PISMANIK VLADIMIR KUZMIN YEVGENY POLYANTSEV





This project presents the work of The second key feature of our eight architectural teams designing furniture for executives. In all, 12 architects from different parts of the world creative process, from concept to will eventually participate in this implementation. international project.

This concept offers several unique key features. First, this is and credenza with shelves or a kind of laboratory for researching new forms and solutions.

We wanted to develop the latest modern concepts, completely independent of current restrictive furniture trends. That is why we reached out to architects, the experts who understand how to create significantly larger objects, and gave them the freedom to choose their materials and technologies. Based on their wealth of interior office design experience and work with leading executives, the authors presented their visions for solutions that meet today's market needs.

Moreover, as many visitors to our exhibitions have noted, this need really does exist, and can be expressed with the term — Personalized Offices.

project — is that we show not only the resulting furniture pieces, but also the entire

Each collection includes an executive desk, conference table, racks.

We are already selling the office furniture collections featured in this catalog. These are produced at the LEPOTA Design Furniture Factory, which is part of the NAYADA Group of Companies. We would like to express our gratitude to all participants and partners in this project.

Dmitry CHEREPKOV President NAYADA-Group

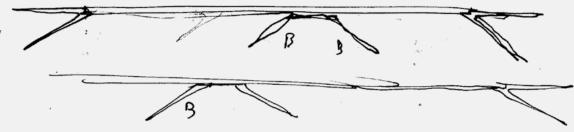


PROJECT PIGRECO




Luca Scacchetti is a famous Italian architect, This differs from other minimalist trends which industrial designer, and author of many famous have displaced very strongly recognizable signs. series and ideas in interior design. Since 1993, has Pigreco seeks the minimum mark with the been reading lectures entitled «Elements of maximum force. And in this sense, the desk, the Architecture» and «Urban Design» at the Academy contemporary office collection and even the classic is timeless, or rather detached from style and of Arts of Brera in Milan. He has been a member of numerous professional congresses and conferences trends. Combining the matte surface with the in Italy, Europe, Asia and the United States. He is the texture of the wood enhances the impact of the author of various essays and articles on the design, of the profile and shapes, and especially of transformation of the architectural language, the the architectural concept that generates and relationship between modernity and tradition, the summarizes it. history of architecture and design methodology. Pigreco is the result of a quest for maximum simplicity, almost formulaically reducing the sign to a minimum, down to the archetype of a table or a desk. But all this is done through a process of gradual elimination without losing any character or formal identity.

Luca Scacchetti architect









makassar veneer and «iron gray» colored lacquer

A CONTRACTOR OF



makassar veneer and «iron gray» colored lacquer

The a

No.



Luca Scaccetti

«Our executive office collection design carries a double meaning. It is part of the functional, formal and constructive research that we have carried on for years. And it makes sense as part of a more general and collective project, in being a voice in the choir, where all projects benefit from each other and enhance their characteristics in contrast with others. Being one of the twelve

Being one of the twelve

Furniture) places our Pigreco collection in a prestigious «cenacolo* » of excellence and especially fits it into the extraordinary research and experimentation which NAYADA courageously and enthusiastically conducts an increasingly rare approach these days».

*italian for «upper room»





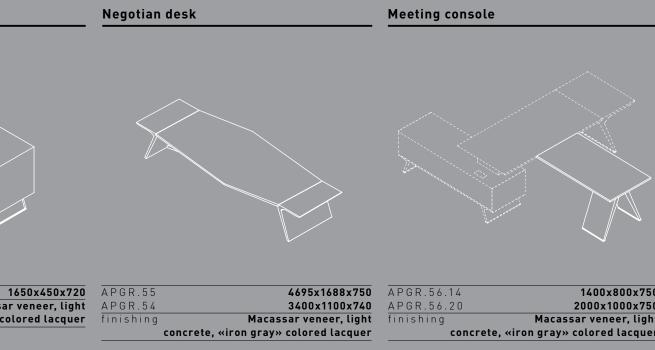


makassar veneer and «iron gray» colored lacquer

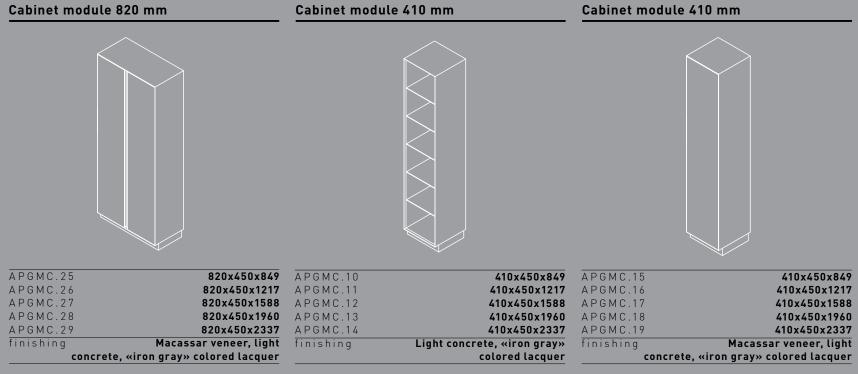


p. 17 Project — Pigreco Architects: Luca Scacchett

Executive desk	Executive desk	Executive desk	Wall-mounted shelf	Cabinet M	Cabinet S
APGR.50.22 2200x950x750	APGR.10.22 2200x950x750 APGR.10.24 2400x950x750	APGR.11.23 2300x950x750 APGR.11.25 2500x950x750 APGR.11.27 2700x950x750 finishing Macassar veneer, light	APGR.40 finishing concrete, «iron gray» colored lacquer		APGR.56.31. 1082x450x1312 finishing Macassar veneer, light concrete, «iron gray» colored lacquer
 concrete, «iron gray» colored lacquer Screen can be mounted beneath the desk top 	concrete, «iron gray» colored lacquer	concrete, «iron gray» colored lacquer			
Lower desk screen	Round negotiation desk	Square negotiation desk	Low file cabinet	Negotian desk	Meeting console
APGR.61 APGR.62 APGR.62 finishing concrete, «iron gray» colored lacquer ◆ Screen can be mounted on all desks except APGR.54 and APGR.55	finishing Macassar veneer, light concrete, «iron gray» colored lacquer	finishing Macassar veneer, light	APGR.20 finishing concrete, «iron gray» colored lacquer	A P G R . 5 4 3400x1100x740	APGR.56.20 2000x1000x750



Cabinet module 820 mm	Drawers module for cabinet 820 mm	Cabinet module 820 mm	Coffee table	Coffee table	Cabinet closet 820 mm
APGMC.20 820x450x849	APGMC.34 810x400x24	APGMC.30 820x450x1217	APGR.70 1000x600x400	APGR.71 1100x750x400	APGMC.37 820x450x1960
APGMC.21 820x450x1217		APGMC.31 820x450x1588	finishing Macassar veneer, light	finishing Macassar veneer, light	APGMC.38 820x450x2337
A P G M C. 22 820x450x1588		APGMC.32 820x450x1960	concrete, «iron gray» colored lacquer	concrete, «iron gray» colored lacquer	
A P G M C. 23 820x450x1960					concrete, «iron gray» colored lacquer
APGMC.24 820x450x2337 finishing Light concrete, «iron		finishing Macassar veneer, light concrete, «iron gray» colored lacquer			
gray»colored lacquer					
		 Combinated doors with glass 			



• Wardrobe with solid doors

• Wardrobe with solid doors

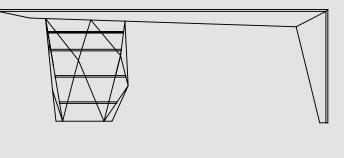


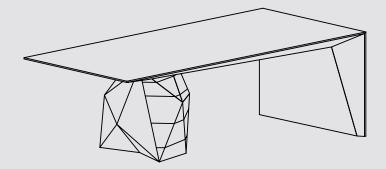
PROJECT GEMSTONE



Francesco Morena, Architect, the owner of Morena Architects Studio. He undertakes extensive, international, professional activities in the fields of: architectural planning, design, restoration and urban planning. He holds the Academic title «Cultore della materia», as expert in Architectural Planning at the University of Venice, Italy. He has won numerous prizes and has published his work extensively in Italy and abroad. The Gemstone collection for corporate offices, featuring the desk as the first product, aims to explore the complex relationship between nature and design. The chosen forms are modified in space, and transform from a base that is similar to a rock of variegated surface, to a sanded table that is generated from clean and precise cuts, almost creating a metaphor of the natural origins of the objects that surround us. The table, the desks, seem to rise up from the ground, expressing the notion and hope for the way in which we can transform nature into something beautiful and useful while remaining in harmony with it.

Francesco Morena architect





p. 23 Project — Gemstone Architects: Francesco Moren



p. 24 *Project* — Gemstone *Architects*: Francesco Morena p. 25 Project – Genstone





Francesco Morena

«In fact, this project expresses the contrast between the soft, pleasant to the touch surface — such as olive wood, and solid objects — such as drawers, which have a shiny metallic hue, inherent in natural minerals. The process of pulling out the drawers, each of which has its own form, creates a dynamic and flickering effect by reflecting the plurality of surrounding objects. Hence the name of this collection - Gemstone inspired by the natural geometric forms and created as a resul of cooperation with NAY looks to t ure, and which has man capture this edito «researd e use of forms and mate

in and the

1000

P





CONFERENCE TABLE

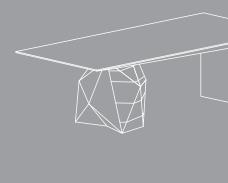
According to the idea by new types of legs. Both however they give space to





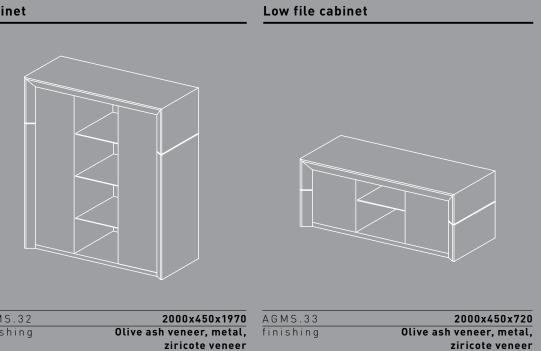
p. 34 Project — Gemstone Architects: Francesco Morena

Executive desk

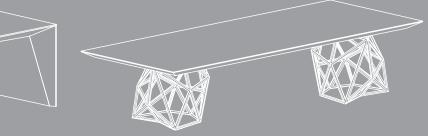


AGMS.11 finishing


Cabinet



AGMS.32 finishing



2600x1000x720	AGMS.24	2400x1000x720
Olive ash veneer, metal,	A G M S . 3 2	3400x1200x720
ziricote veneer	finishing	Olive ash veneer, metal,
		ziricote veneer




PROJECT TOUCH



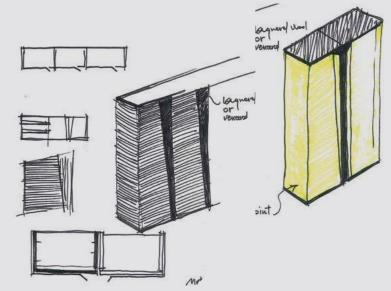
Marco Piva is an Italian designer and architect working in the industrial and interior design spheres. He is a founder of the Studio Marco Piva and the Atelier Design Bureau. Among the honors won by the designer are the prestigious Interior Award, European Hotel Design Award and the European Community Design Prize. In conceiving the furniture items for high-level offices, I referred to my architectural fundamentals: dynamic but rigorous shapes, the connection between structure and weight, material and surface.

TOUCH consists of volumes and container, plain desks and modular components that refer to an open geometry but also significantly formalized. The collection consists of desks, bookcases, work plans, consoles and panels with high acoustic absorption. The materials chosen are contemporary in their essentiality: lacquered wood, leather, back-painted glass, textured metal. Materials play a key role for the tactile sensation that TOUCH gives, along with

Marco Piva



its aesthetic, to create an empathetic approach with the user. The collection consists of desks, bookcases, work plans, consoles and panels with high acoustic absorption.



p. 37 Project — Touch Architects: Marco Piva

assical, contemporary technological: these are key words of the process nd the creation of the ect for NAYADA. Following e meeting held in Moscow ay, with Nayada President try Cherenkov Lstarted rk on its view of executive ces, studying for the best ution. As per now, my idio is working in selecting terials, such as metals voods, that belong to a ic vision of the office, sing it in a different way g advantage of their hig iological potential. As fo hapes, we are working to single elements than aces ause office's sp e changing, from simple places where, also, «to live

EAAAAAAAA

03

ouch Piva

♦ makassar veneer, leather and liquid cuprum







Executive desk

ATCH.10 finishing Makassar ve

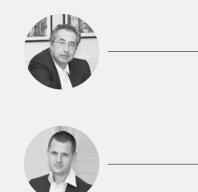
• Executive desk with one stub pole

	Executive desk		Cupboard	
2400x1000x730	ATCH.11	2400x1000x730	ATCH.20	2400x530x580
veneer, leather, liquid cuprum		ssar veneer, leather, liquid cuprum	finishing	Makassar veneer, leather, liquid cuprum

• Executive desk with two stub poles







The SPEECH Tchoban & Kuznetsov bureau led by Sergey Tchoban and Sergey Kuznetsov was founded in 2006. SPEECH is one of the leading architectural bureaus in Russia. It specializes in designing buildings and complexes for different functional purposes, developing urban planning concepts and also formulating interior decisions.

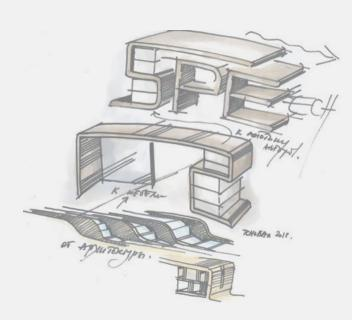
This collection includes the characteristic traits of purism and free style shape design. The orthogonal configuration and curvilinear details harmoniously complement each other. This collection is characterized by the continuity of its plain wooden surface, forming a basic frame in contrast with the varnished functional elements.

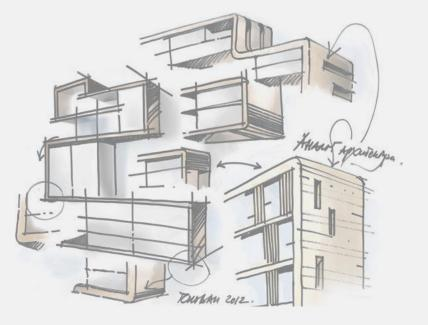
This collection will complement any interior design due to its versatile nature, whereas the quality of materials and surface treatments will satisfy the most demanding tastes.

PROJECT SPEECH

Sergey Tchoban architect

Sergey Kuznetsov architect





Gergey Kuznetsov

«We aim to utilize elastic and smooth lines and shapes in our projects, reminiscent of the plastic figure of the human body. We try to design items that are nice to look at, and pleasant to the touch. Just like any idea going through the stages of development from the first image to the real product, our conception has certainly undergone certain adjustments under the influence of industrial and technological potential. Something became simpler, another thing was significantly changed, and something else had to be rejected. However, this is inevitable. Our main task is to create and then implement one bright concept. I believe that we managed to achieve this goal».



Architects: Sergey Tchoban, Sergey Kuznets

Sergey Tchoban

«When new architecture is created, the discovery of a new shape is my top priority. However, this shape must not clash, but rather fit harmoniously into the proposed environment. It must endure not only with respect to the materials, but also with respect to the discovered image. This was a guiding work principle during Project Speech for which we found a soft, smooth and, subsequently, a decisive shape».



gey Kuz

an, Sei

p. 48 Project — Speech Architects: Sergey Tchobs

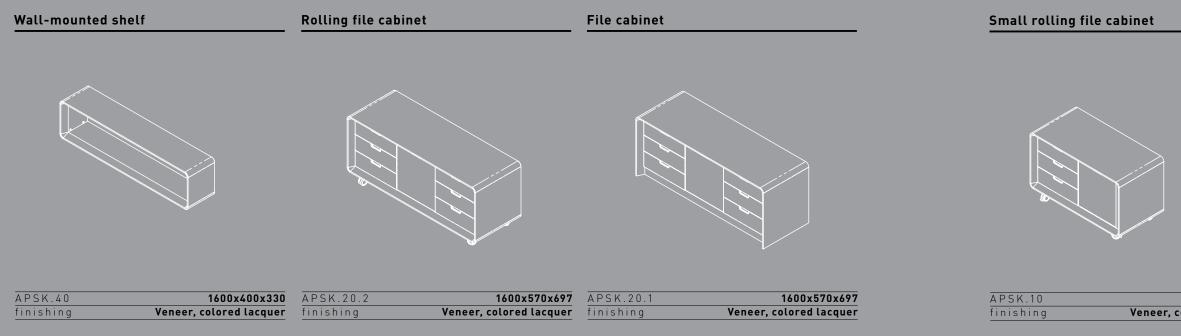
colored lacquer

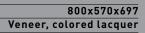




p. 52 Project — Speech


Executive desk new	Negotiations table	Cabinet	Meeting console	Executive desk	Coffee table
	APSK.12.20 2000x1200x750 APSK.12.24 2400x1200x750 APSK.12.28 2800x1200x750 finishing Veneer, colored lacque	finishing Veneer, colored lacquer, plexiglas	APSK.50.14 1400x100x75 finishing Veneer, colored lacque	APSK.13.20 2000x1000x75 APSK.13.22 2200x1000x75 finishing Veneer, colored lacque) finishing Veneer, colored lacquer













Totan Kuzembayev is one of the most renowned modern architects in Russia and abroad. Totan has run his own architectural firm for over 10 years now. He is a Member of the Commonwealth of Artists of the Russian Federation, and a Member of the Union of Architects of the Russian Federation. He was awarded the Bazhenov medal for the «High Art of Building».

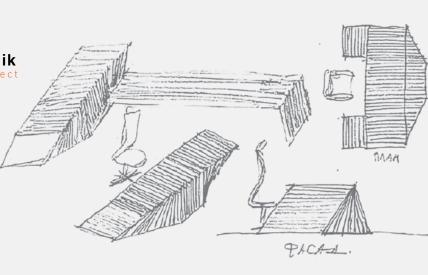
This composition consists of a bookcase and a desk for the director and a table for negotiations, all of which are made from agglutinated wooden lamellas and organic glass. At the customer's request, the director's desk can be made as a solid piece connected to the negotiating table. The desk can also be built to stand alone. There is also an option to embed internal lighting embedded within the desk.

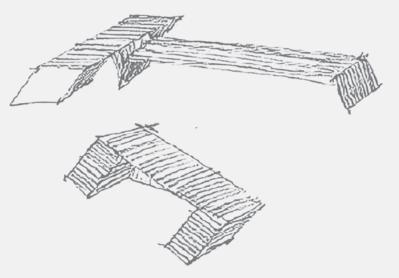
The bookcase is a self-supporting structure made of wooden stands in a zigzag form with frequent steps. The shelves in the bookcase are designed for magazines, books or other items of particular value to the owner.



Totan Kuzembaev architect







57 chit




p. 58 Project — Victoria Architects: Totan Kuzembae

Totan Kuzembaev:

«As I work on each project, I feel the adrenalin, the interest, curiosity, novelty and... other very special feelings, like those you have when you're in love for the first time. When working on a project in tandem, the striving for harmony and the search for the best solutions between the co-authors, and then between the authors and the customer, become an integral part of the work. In the Victoria Project, we worked with wood, a natural material that I often use. In my opinion, this is the gentlest, richest, softest and warmest material. Throughout the design and implementation of the project, we took the end-user into account first of all. Modern directors are active people. They are always on the go, like a waterfall or a powerful river; they lead the way. We wanted to emphasize this concept. It's up to you to judge where we have succeeded and where we have not».

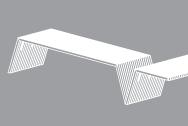








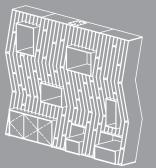
Executive desk



APTK.10 2 finishing Solid wo

 Executive desk with an attached conference desk


Cabinete





2500x4635x750	APTK.30	2570x544x2000
ood, plexiglass	finishing	Veneer





PROJECT PROFILE

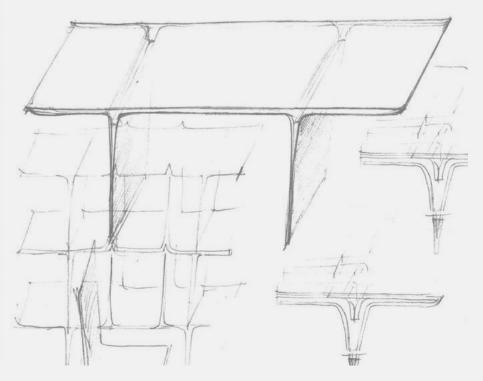


Vladimir Kuzmin is a notable figure in the architectural design community, a practitioner and tutor for the Chair of urban environment design in MARHI, winner of the Russian State Prize for the Design category and the «Golden section» in a professional architecture contest. The essence of Profile is the side-view, the sections, the cut, a set of characteristics, the combination of horizons, and an outlined imagination. It offers custom selection of modular units for the workplace.

The Profile collection is an attempt to create simple items of obvious and architectural form, without any external domination by a designer and his «design». The quality and features of the material determine the facility's appearance, design, and aesthetic characteristics. This brings the solution to the conceptual purity of the module and transforms it into a product.

Vladimir Kuz'min architect

"Cabinet" Nayada_



. 67 Project — Profile rchitects: Vladimir Kuz'm





Vladimir Kuz'min:

«The Profile collection concept is to utilize minimal means by a single approach to produce a clear and explicit form without decorative twists... To do that, we used carbon, a super our quest. We were inspired material which guarantees by Love. All of these are the the required ease and clarity eternal elements which help of a solution. Absolute quality! While preparing the designs into reality».

Profile collection, we were inspired by the curiosity and interest paid to the engineering process. We were inspired by a creative desire and were eager in us turn all architectural

p. 71 Project — Profile Architects: Vladimir Kuz

carbon fiber



p. 72 Project — Profile Architects: Vladimir Kuz'mi





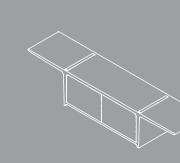


APVK.10 finishing Carbon/c

 Executive desk with a pullout drawer. Drawer is available only with carbon or colored lacquer finishing

Modular shelf

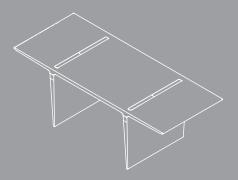
Executive desk



APVK.20	
finishing	Carbon / co

Modular shelf with doors

Executive desk



2300x880x720 Carbon / colored lacquer, RAL scale

Executive desk with a pullout drawer. Drawer
 Executive desk without drawer

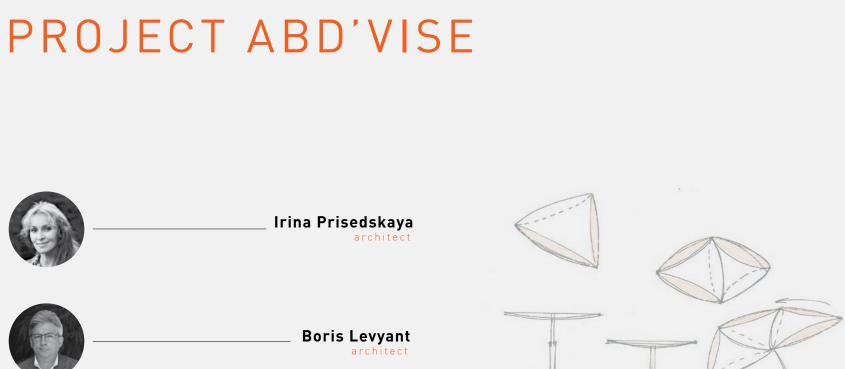
 Modular shelf
 Shelf cabinet

 Shelf cabinet
 Image: Carbon decide of the state o

2300x880x720

white lacquer

Plywood, matt semitransparent

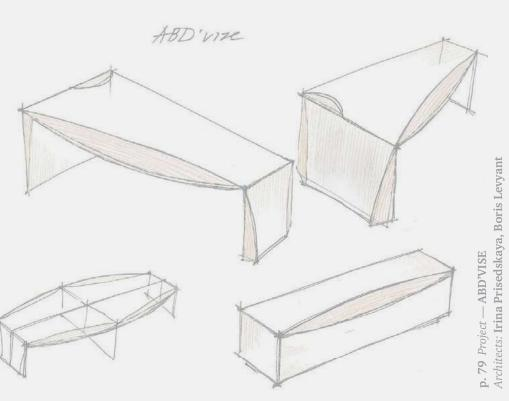






ABD Architects is a Russian architectural firm led by Boris Levyant. The company is a member of SRO NP Architects and Designers Guild and specializes in works affecting the security of capital construction. The desk's shape is modeled after a snowboard. The table has a newly invented and effective contour — a long radius arc with a smooth slope to the side of the body. This creates maximum comfort in the contact zone.

The table «bends» to the owner at the contact line, but remains rigid and plain on the working surface. The tabletop's shape allows for 4 functional options: a working desk, a table with an add-on for visitors, a double table for team work, and a negotiating table in the form of a «boat».




«For us, creating a new item first of all means the excitement which comes from fulfilling a customer's request. It's an endeavor to find the one perfectly suitable solution from out of dozens of possible options, motivated by our curiosity and our desire to find new angles on common objects, ideas, theories and practices. The leading question that guided us throughout.
 the work was «And what if we...?»».

E Part












Executive desk



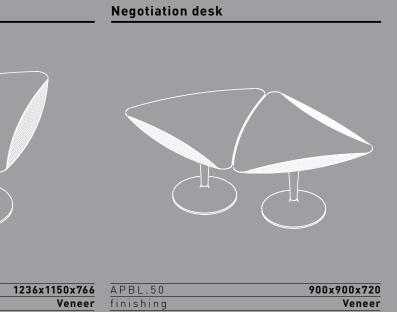
APBL.10 finishing


Negotiation desk

PBL.50	
inishing	

 Rolling file cabinet	Credenza cabinet

2000x950x720	APBL.20	900x447x492	APBL.30	1600x350x1117
Veneer	finishing	Veneer	finishing	Veneer





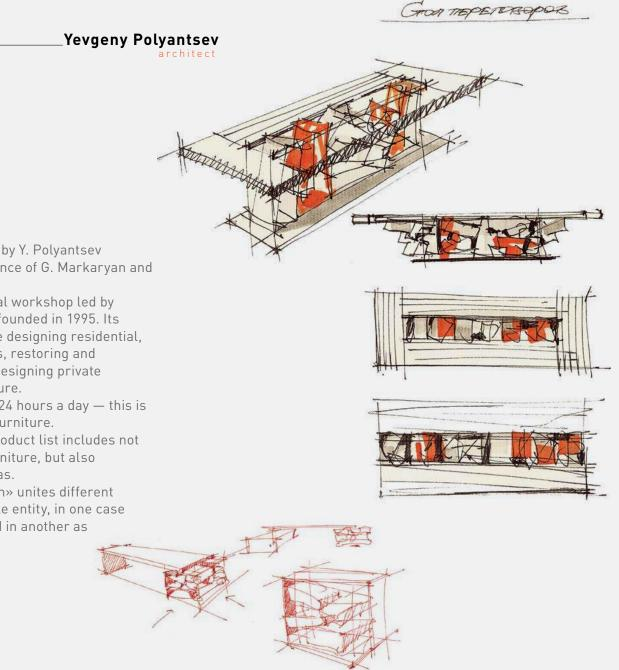
PROJECT 0 - 24



The O-24 project was created by Y. Polyantsev (Meralstudio) with the assistance of G. Markaryan and M. Rukavishnikova.

Meralstudio is an architectural workshop led by Yevgeny Polyantsev, and was founded in 1995. Its main lines of business include designing residential, public and industrial buildings, restoring and reconstructing monuments, designing private interiors and designing furniture. The modern executive works 24 hours a day — this is the basis for the 0–24 line of furniture. Following this concept, our product list includes not only traditional workplace furniture, but also furniture for recreational areas. The decorative element «brain» unites different pieces of furniture into a single entity, in one case serving as a desk support and in another as multifunctional shelves.


Architects: Yevgeny Polyantsev The interior psychology is also important when taking color schemes comfort into account



5. 89 Project 0—24 Architects: Yevgeny Polyants «I have always taken an interest in specifically designated tasks. I believe that big themes and images are born from simple details. So I try to observe the surrounding features and processes in great detail. «How? What for? Why? and For what reason?» are the guiding questions in my work process. The answers to these questions help overcome stereotypes. In general, I am not a follower or adherent to any specific school of thought which is why I can freely move from one theme to another. Style is always secondary to shape. The interior psychology is also important when taking color schemes, touch and bodily comfort into account».

veneer and colored lacquer






veneer and colored lacquer



veneer and colored lacquer





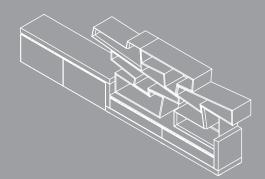
APYP.10 finishing

Desk

Veneer, o

Shelf-cabinet





2400x800x766	APYP.30	3965x450x1276
colored lacquer	finishing	Veneer, colored lacquer

TIMELINE

JANUARY, 2012

january 2012

the architects

The project kicks off.

The composition and the

number of participants are

approved in its first stage.

Five architects represent-

ing reputable architectur-

al firms and studios are

selected to participate in

the project. Top Russian

designers have respond-

ed enthusiastically to the

proposal to participate in

the 12 Architects. Offices

Negotiations with

february — march, 2012

APRIL, 2012

april, 2012

may, 2012 june — july — august, 2012

Fine-tuning techno-

logies and materials

Ideas begin to materialize.

The participants select

technologies for imple-

menting their future inte-

rior design elements and

Each designer's individual

approach and vision adds

new and unique facets to

the offices being created.

The architects make their

mass media to share their

plans for implementing

these designer solutions and take part in a press

conference to present the

first contact with the

Project.

choose their materials.

april, 2013

october, 2012

may, 2014

MAY 23 — 27, 2012



FEBRUARY — MARCH, 2012



Approval of sketches

project.

The initial creative products are submitted. Ideas start to turn into shapes and forms. All are working towards agreement upon the future executive offices.



MAY, 2012

prototype — the first stage

Prototyping

Initial prototypes are carried from idea generation to implementation — an idea, a sketch, a drawing, technology and materials...and, finally the office of the project's material implementation. All the elements of the prior work have converged into five unique architectural solutions.



JUNE — AUGUST,

2012

august, 2015

december, 2016

january, 2017

ARCH Moscow presentation of prototypes

The first five office desk prototypes were presented to the professional community at the 17th International Architecture and Design Exhibition ARCH Moscow at the Central House of Artists on Krymskiy Val. The creators of all five designs used this exhibition to conduct lectures and master classes:



Producing industrial samples

The engineering stage of the creative process begins. The Lepota designer furniture factory, part of the Nayada group of companies, produces the first industrial samples of the furniture components.

• 24 May — **Boris Levant**

(ABD Architects): New trends in office space development and their impact on office furniture

• 25 May —

Vladimir Kuzmin (Pole Design): Profile as an outline of the imagination. Pole Design

• 26 May — Sergey Choban and Sergey Kuznetsov

(SPEECH Choban & Kuznetsov): From the general to the specifics. From urban planning to the details

• 27 May —

Totan Kuzembayev (Totan Kuzembayev Architectural Studio): Intuition

• 27 May —

Evgeniy Polyantsev (MERAL STUDIO): Life realities and creative abstractions

OCTOBER, 2012

Presentation of the project at the Orgatec exhibition (Germany)

The Russian project 12 Architects. Offices appears in the European market for the first time. Navada's exhibition stand presents the finished offices exactly as they will be launched into production.



Presentation of office furniture sets at iSaloni (Milan)



In 2013 the project will In 2013, the project expands it geographic boundaries of participation. Negotiations are under way with leading Dutch, Italian and Japanese architects. They offer their vision of the main project objectives, and the ideas that have already been implemented will be presented at Milan Furniture Fair in 2015.

MAY, 2014



Marco Piva Joins the NAYADA «12 Architects Create Furniture» Project. An agreement on his participation in the Russian project was officially signed at the presentation in Moscow. His TOUCH collection configures a workplace that embrace the ethical aspects of the project: attention to the use of materials, recycling, reduction of energy consumption, operational efficiency.

Italian architect

the project

Marco Piva joined

AUGUST 2015



FEBRUARY – MAY, 2014 **Presentation of a new**

The project is joined by its 6th participant, Italian designer and architect Luca Scacchetti. His PI-GRECO collection consists of ten furniture pieces and includes several office solutions. His furniture collection was presented as part of Office Next Moscow. The first production pieces of the furniture elements are manufactured at the factory of the project furniture Lepota, part of Nayada Group of companies.

executive furniture


collection

■ FEBRUARY, 2015



The project is joined by Italian architect Francesco Morena. His Gemstone collection aims to explore the complex relationship between nature and design. The chosen forms are modified in space, and transform from a base that is similar to a rock of variegated surface, to a sanded table that is generated from clean and precise cuts, almost creating a metaphor of the natural origins of the objects that surround us.

The project is joined by 8th participant



NOVEMBER, 2015

A new edition of the PROFILE collection



The PROFILE offices for executives produced from pressboards emphasize the main aesthetics which is actually called the design. A new edition table reflects one of the most actual and modern design trends that provides for application of simple and conventional materials which create a new value when being used to form an item.

january 2016



NAYADA presents PIGRECO made of lightweight concrete

The PIGRECO set of furniture for offices for executives by Luca Scacchetti is produced from lightweight concrete that is an innovational material. Macassar Ebony veneer was used to finish the furniture. The collection includes 10 pieces.

Novelties introduced in SPEECH offices for executives



NAYADA presented SPEECH in two new finishes: the first one is pigmented lacquer (one of the most fashion color combinations includes ecru recalling a color of coffee, and milky white) and the second represents finish made from natural teak veneer with the application of complicated cross-sectioned veneer. The collection consists of 8 elements.

May 2017



The new GEMSTONE conference table

NAYADA presented the new GEMSTONE conference table with geometric legs made from stainless steel. Still bearing the main idea of the cut stone behind the design, the legs seem aerial and weightless however they give space to its stability and reliability as the basic functional properties. A surface of the tabletop is made from Ziricote veneer with a curving structure specially selected for the Gemstone collection.

Russia

Nayada-Moscow

121059,Berezhkovskava embankment16a, Moscow Tel. / Fax: +7 (495) 933-10-55, 8 800 550-13-45 office@nayada.ru

Nayada-Ekaterinburg

620014, Radishchev St.6a, office 2902, Ekaterinburg Tel. / Fax: +7 (343) 287-01-00 ekaterinburg@nayada.ru www.nayada-ekaterinburg.ru

Nayada-Kazan

420097, Dostoyevsky St.66, office 312, Kazan Tel./ Fax: (843) 5-248-048 Tel.: (843) 5-248-148 kazan@nayada.ru, www.nayada-kazan.ru

Navada-Krasnodar

350000, Karasunskaja St., 60, office 37, Krasnodar Nayada - Omsk Tel.: +7 (861) 200-69-44, 200-69-50, 210-27-02 krasnodar@nayada.ru, www.nayada-krasnodar.ru Tel.: 8 923-678-10-96

Nayada-Krasnoyarsk

660077. Aviators Avenue, 23 «a». Krasnovarsk Tel.: +7 (391) 277-10-63, 277-10-73 krasnoyarsk@nayada.ru www.nayada-krasnoyarsk.ru

Nayada-Nizhny Novgorod

603057, Nartova St.6, office 605, Nizhny Novgorod Tel.: +39 050 76-20-014 Tel./ Fax: (8312) 78-66-84, 78-66-85, nnovgorod@nayada.ru, www.nayada-nn.ru

Navada-Novosibirsk

630091, Sovetskaya St.64, office 603, Novosibirsk Tel.: +7 (383) 236-20-67 novosibirsk@nayada.ru, www.nayada-nsk.ru

Navada-Perm

614000, Monastyrskaya St. 95G, Perm Tel.: +7 (342) 206-70-80, +7 (342) 206-39-20, +7 (342) 215-57-86 Info@nayada.perm.ru, www.nayada-perm.ru

Nayada-Rostov on don

344130, Dovatora St. 197, office 205A, Rostov on Don Tel.: (863) 237-27-15, (863) 237-27-13 rostov-na-donu@navada.ru www.nayada-rostov.ru

Navada-Samara

443086, Eroshevskiv St.3, office 310, Samara Tel.: +7 (846) 2-790-890 info@nayada-samara.ru, www.nayada-samara.ru Kazakhstan, Astana

Navada-st. Petersburg

191119, Marata St., 69/71B, «Renaissance Plaza», office 203 A. Saint Petersburg Tel./fax: +7 (812) 449-10-90 info@nayadaneva.ru, www.nayada-neva.ru

Nayada-Tyumen

625048, Kharkovskaya St. 27, Tyumen Tel./fax: +7 (3452) 59-31-49, 59-31-59 tumen@nayada.ru, www.nayada-tumen.ru

Nayada-Surgut

628415, Trade Unions St., 51/1, 2, Surgut Tel.: +7(922) 042-93-23 chumak@nayada.ru, www.nayada-surgut.ru

Nayada-Chelyabinsk

Tel.: +7 (963) 470-60-00 chelyabinsk@nayada.ru www.nayada-chelyabinsk.ru

644043, Frunze St. 40, office 404-6, Omsk sibir@nayada.ru, www.nayada-omsk.ru

Italy

Verona Via Crivellin, 9/k 37010 Affi - VERONA Tel./Fax: +39 045 72-38-520 info@nayada.com, www.nayada.com

Belarus

Nayada-Minsk

220035, Timiryazev St., 65 A, office 425 Belarus, Minsk Tel.: +375 17 369-70-24, 205-89-53, 205-89-67 minsk@nayada.ru, www.nayada.by

Kazakhstan

Navada-Almaty

050008, Tolebi St., 187, 2nd floor Kazakhstan, Almaty Tel./Fax: +7 (727) 395-54-08, 395-46-09, 395-46-10, 395-46-11 info@nayada.kz, www.nayada.kz

Navada-Astana

010000, Baraeva St., 16, «B», 3rd floor, office 3 Tel./fax: +7 (7172) 59-26-86,59-26-70 info@nayada-astana.kz, www.nayada-astana.kz

Moldova

Nayada-Kishinev

of. 204, bloc 2/4, Studentilor str-la, Chisinau, MD-2020. Republica Moldova Tel./Fax: +373 (22) 240307 office@nayada.md, www.nayada.md

Ukraine

Nayada-Kiev

04050, Kiev, Ukraine, Pimonenko St. 13, «Forum» business center, office 5A/14 Tel.: +380 (44) 247-69-55 (57) kiev@nayada.ru, www.nayada.ua

Saudi Arabia

Nayada-Saudi Arabia

Building 203, Makkah Rd, Maathar District P.O.Box 26700, Riyadh 11496, Saudi Arabia Tel.: +966 11 4886699 Fax: +966 11 4886600 Cell: +966 505461071

NAYADA

since 1995

Nayada company structure includes:

20 REPRESENTATIVE OFFICES



OUR MISSION IS «TO CREATE!» TO CREATE BEAUTIFUL AND USEFUL PRODUCTS FOR ARRANGEMENT OF WORKING AREAS. TO CREATE AREAS FOR THE DEVELOPMENT OF PEOPLE AND COMPANIES.

NAYADA WAS FOUNDED IN 1995 AND NOW IT IS THE LEADING DEVELOPER AND MANUFAC-TURER OF INTERIOR PARTITIONS SYSTEMS, DOORS, FURNITURE. THE CENTRAL OFFICE AND THE MAIN PRODUCTION COMPLEX OF THE COMPANY ARE LO-CATED IN MOSCOW. THERE ARE ALSO 19 REGIONAL BRANCHES OPERATING IN THE CITIES. OF RUSSIA, KAZAKHSTAN, UKRAINE, BELARUS, MOLDOVA AND ITALY.

production of components of partitions systems production of Navada-Doors and door furniture production of operable partitions Smartwall production of fire resistant partitions and doors production of office furniture Lepota production of frameless furniture Smartballs a complex for metalware painting a complex for glass treatment Nayada Glass Technology

> 1000 **EMPLOYEES**

4000 PROJECTS PER YEAR

20000 m² AREA OF PRODUCTION FACILITIES

LEPOTA

since 2010



THE LEPOTA FACTORY IS SPECIALIZED IN NON-STANDARD AND INDIVIDUAL SOLUTIONS IM-PLEMENTING ALL AUDACIOUS AND ORIGINAL IDEAS OF ARCHITECTS AND CUSTOMERS ON A TURNKEY BASIS. THIS DESIGNER FURNITURE IS DEVELOPED IN COOPERATION WITH MA-JOR DESIGNERS AND ARCHITECTS THAT ALLOWS TO INTRODUCE ONE-OFF MASTERPIECES OF CABINET-MAKING INTO WORKING SPACES. THE KEY FEATURE OF THE COLLECTION IS MINIMALISM, HIGH QUALITY AND SINGULARITY.

www.lepota-rus.ru

Lepota company offers:

- Offices for the executives Office furniture. Workplaces
- 3 Meeting zones

1

2

- 4 Reception counters
- 5 Hotel furniture
- 6 Non-standard solutions
- 7 Acoustic panels
- 8 Wall panels and doors
- 9 Designer developments

